

Welcome to Mainely Embroidery,

We hope that you will find the items that you are looking for in all that we offer. If you do not see what you are looking for, please feel free to contact us by phone or email.

We have many more manufacturers than what is listed in the Elks catalog. On the home page is a button to link to one of our distributors web sites.

The website is new to us and we will be working to improve it as more information becomes available.

We tried to design it so that it would be applicable to a wide range of Lodges. There are also pother Elks emblems that can be embroidered or imprinted so please let us know if that is something we can help you with. We do work within the guidelines set forth by Grand Lodge and will work with them as needed to see that your needs are met.

Thanks for looking and be safe. Melissa and Karl Finnimore

email us at karlfinnimore@gmail.com with questions.

ORDER FORM FOR: Elks Lodge _____BPOE

Products Provided by:

Mainely Embroidery

38145 Leo Street Dade City, FL 33525 207-751-9116 karlfinnimore@gmail.com www.mainelyembroidery.net





| Customer Info | rmation: | | |
|----------------|----------|----------------|--|
| Lodge: | | Telephone: | |
| Name: | | Cell Phone: | |
| Address: | | Email Address: | |
| City/State/Zip | | Need By Date: | |

| Qty | Item # | Size | Garment Color | Embellishment | Item Description | Unit Price | Amount |
|-----|--------|------|------------------|---------------|------------------|--------------|--------|
| | | | | | | | |
| | | | | | | | |
| | | | | | | | |
| | | | | | | | |
| | | | | | | | |
| | | | | | | Subtotal: | |
| | | | | | | Tax: | |
| | | | | | | Shipping: | |
| | | | | | | Grand Total: | |

| Notes: | | |
|--------|--|--|
| | | |
| | | |
| | | |
| | | |
| | | |
| | | |
| | | |
| | | |

PRICING

<u>Pricing is a la cart</u> - the emblems and other embellishment is one price and is listed on this page. The garment and accessory prices are on the following pages. Total price is the combination of the two elements. Shipping is free with an order over \$200, otherwise billed at at actual cost. Florida State Sales tax of 7% is added for all orders delivered in the State of Florida. Delivery/shipping is usually 12 to 15 business days after receipt of order.

Mainely Embroidery will donate 10% of all sales to the Grand Lodge.

EMBELLISHMENT GUIDELINES and GUIDELINES:

There are two emblems that are generally used for embellishment of Elks garments and promotional products. They are the 11 'Clock emblem and the Elks USA oval emblem.

The methods of embellishment are either by embroidery or screen printing. Embroidery is generally in full color and screen printing is usually in one color. However, full color screen printing can be done for either emblem and is quoted separately. Minimums apply on all screen printed orders that include the Lodge name and/or number.

Emblem placement is usually on the left chest with an optional name/titles on the right. Emblem on headwear is embroidered on the front only. Names and titles can be added to back for additional cost.

For full chest or back screen printing, please ask for current pricing.

The US Flag can be added to a garment for cap for \$6.00 per location.

Items can be personalized with Names and Titles for \$5.00 (two line of text).

EMBROIDERY:



Embroidered emblem in full color with Lodge name and number on left chest: \$12.00

Lodge Name (optional) Lodge number (optional)



Embroidered emblem,, full color with Lodge name and number on left chest: \$8.00

Lodge Name (optional) Lodge number (optional)

SCREEN PRINTING:



Screen printed emblem,,one color:: \$6.00

Lodge Name (optional) Lodge number (optional)

Screen printed emblem, one color:: \$6.00

Lodge Name (optional) Lodge number (optional)

If you want the optional screen printed Lodge Name and/or Lodge number, there is a minimum of 24 screen printed pieces. The name and titles would be embroidered on right chest in matching color thread (\$6.00 each

PROMOTIONAL PRODUCTS

Mainely Embroidery also offers a full line of Promotional Products for your Lodge and special events. Glassware, ink pens, coasters, travel mugs and golf event items are but a few of the items we offer. Ask for details and delivery.



















CHEST


Port Authority[®] Silk Touch[™] Polo. K500/K500ES

An enduring favorite, our comfortable classic polo is anything but ordinary. With superior wrinkle and shrink resistance, a silky soft hand and an incredible range of styles, sizes and colors, it's a first-rate choice for uniforming just about any group.

- 5-ounce, 65/35 poly/cotton pique
- Flat knit collar and cuffs
- Metal buttons with dyed-to-match plastic rims
- Double-needle armhole seams and hem
- Side vents

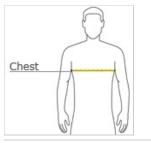
CARE INSTRUCTIONS

Machine wash cold with like colors. Do not bleach. Tumble dry low. Warm iron if necessary.



back

HOW TO MEASURE



With arms down at sides, measure around the upper body, under arms and over the fullest part of the chest. Small (S) to Extra Large (XL) = \$18.00 Size 2 Extra Large (2XL) = \$20.00 Size 3 Extra Large (3XL) = \$24.00 Size 4 Extra Large (4XL) = \$26.00 Size 5 Extra Large (5XL) = \$30.00 Size 6 Extra Large (6XL) = \$32.00

SIZE CHART

| | XS | S | М | L | XL | 2 XL | 3XL | 4 XL | 5XL | 6 XL | 7XL | 8 XL | 9 XL | 10XL |
|-------|-------|-------|-------|-------|-------|-------|-------|-------|-------|-------|-------|-------|-------|-------|
| Chest | 32-34 | 35-37 | 38-40 | 41-43 | 44-46 | 47-49 | 50-53 | 54-57 | 58-60 | 61-63 | 64-66 | 67-69 | 70-72 | 73-75 |

COLOR INFORMATION

| COLOR INFO | KMAIION | | | | | | | | | |
|------------------------|--------------------|------------------------|-------------------------------|-------------------------|---------------------------|---------------------------|-------------------------|---------------------------|--------------------------|-------------------------------------|
| Banana PMS 1345 C | Bark PMS 405 C | Black PMS 426 C | Bright Lavender PMS 5295 C | Burgundy PMS 505 C | Clover Green PMS 417 C | Coffee Bean PMS 497 C | Cool Grey PMS 7539 C | Court Green PMS 7724 C | Dark Green PMS 5467 C | Deep Berry PMS 7650 C |
| Eggplant PMS 7448 C | Gold PMS 7570 C | Hibiscus PMS 7416 C | Kelly Green PMS 341 C | Light Blue PMS 644 C | Light Pink PMS 488 C | Light Stone PMS 7506 C | Lime PMS 367 C | Maroon PMS 504 C | Maui Blue PMS 7709 C | Mediterranean Blue DMS 7873 C |
| Mint Green | Navy | Orange | Purple | Red | Royal | Steel Grey | Stone | Strong Blue | Sunflower Yello | PMS 7673 C |
| PMS 7485 C | PMS 533 C | PMS 158 C | PMS 7679 C | PMS 207 C | PMS 654 C | PMS 7540 C | PMS 452 C | PMS 7462 C | PMS 109 C | PMS 7715 C |
| Texas Orange | Tropical Pink | Turquoise | Ultramarine Blu | eWhite | | | | | | |

PMS 7580 C PMS

PMS 7424 C PMS 7

PMS 7705 C PMS 7682 C PMS No Match


Port Authority[®] Ladies Silk Touch[™] Polo. L500

An enduring favorite, our comfortable classic polo is anything but ordinary. With superior wrinkle and shrink resistance, a silky soft hand and an incredible range of styles, sizes and colors, it's a first-rate choice for uniforming just about any group.

- 5-ounce, 65/35 poly/cotton pique
- Flat knit collar and cuffs
- Metal buttons with dyed-to-match plastic rims
- Double-needle armhole seams and hem
- Side vents

CARE INSTRUCTIONS

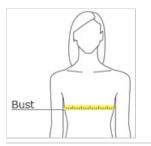
Machine wash cold with like colors. Do not bleach. Tumble dry low. Warm iron if necessary.





back

HOW TO MEASURE



BUST With arms down at sides, measure around the upper body, under arms and around the fullest part of the bust.

Small (S) to Extra Large (XL) = \$18.00Size 2 Extra Large (2XL) = \$20.00Size 3 Extra Large (3XL) = \$24.00Size 4 Extra Large (4XL) = \$26.00Size 5 Extra Large (5XL) = \$30.00Size 6 Extra Large (6XL) = \$32.00

SIZE CHART

| · | XS | S | М | L | XL | XXL | 3XL | 4 XL | 5XL | 6XL |
|------|-------|-------|-------|-------|-------|-------|-------|-------|-------|-------|
| Size | 2 | 4/6 | 8/10 | 12/14 | 16/18 | 20/22 | 24/26 | 28/30 | 32/34 | 36/38 |
| Bust | 32-34 | 35-36 | 37-38 | 39-41 | 42-44 | 45-47 | 48-51 | 52-55 | 56-59 | 60-63 |

| COLOR INF | ORMATION | | | | | | | | | |
|----------------------|-------------------|--------------------|-------------------------------|-----------------------|---------------------------|--------------------------|-------------------------|---------------------------|--------------------------|--------------------------|
| | | | | | | | | | | |
| Banana PMS 1345 C | Bark PMS 405 C | Black PMS 426 C | Bright Lavender PMS 5295 C | Burgundy PMS 505 C | Clover Green PMS 417 C | Coffee Bean PMS 497 C | Cool Grey PMS 7539 C | Court Green PMS 7724 C | Dark Green PMS 5467 C | Deep Berry PMS 7650 C |
| | 1 1110 400 0 | 1 110 420 0 | 1 110 0200 0 | | | 1 110 401 0 | 1 1110 1000 0 | 1 110 1124 0 | 1 1110 0401 0 | |
| | | | | | | | | | | |
| | | | | | | | | | | |
| Eggplant | Gold | Hibiscus | Kelly Green | Light Blue | Light Pink | Light Stone | Lime | Maroon | Maui Blue | Mediterranea |
| PMS 7448 C | PMS 7570 C | PMS 7416 C | PMS 341 C | PMS 644 C | PMS 488 C | PMS 7506 C | PMS 367 C | PMS 504 C | PMS 7709 C | Blue PMS 7673 C |
| | The second second | | | | 200 F | Sec. State | | | | |
| Marshest. | | | | | See a | | | | | |
| Mint Green | Navy | Orange | Purple | Red | Royal | Steel Grey | Stone | Strong Blue | Sunflower Yell | owTeal Green |
| PMS 7485 C | PMS 533 C | PMS 158 C | PMS 7679 C | PMS 207 C | PMS 654 C | PMS 7540 C | PMS 452 C | PMS 7462 C | PMS 109 C | PMS 7715 C |

Texas Orange Tropical Pink PMS 7580 C PMS 7424 C

k Turquoise PMS 7705 C Ultramarine BlueWhite

PMS 7682 C

PMS WHITE

Port Authority[®] Ladies Tech Pique Polo. L527

This polo is a working person's dream: versatile, moisturewicking and available in a rainbow of vibrant colors to complement any logo. This polo truly delivers with UV protection and exceptional performance at a real value.

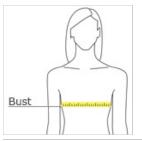
- 5.2-ounce, 100% polyester
- UPF rating of 40
- Self-fabric collar
- 3-button Y-neck placket
- Dyed-to-match buttons
- Open hem sleeves

Due to the nature of 100% polyester performance fabrics, special care must be taken throughout the printing process. CARE INSTRUCTIONS

Machine Wash Cold With Like Colors. Non-Chlorine Bleach Only If Needed. Do Not Use Fabric Softner. Tumble Dry Low. Remove Promptly. Cool Iron If Needed.

back

HOW TO MEASURE



BUST Measure under the arm and around the fullest part of the bust with arms dow n, keeping tape horizontal.

Small (S) to Extra Large (XL) = \$29.00

Size 2 Extra Large (2XL) = \$30.00.00 Size 3 Extra Large (3XL) = \$34.00.00 Size 4 Extra Large (4XL) = \$36.00.00

SIZE CHART

| | XS | S | Μ | L | XL | XXL | 3XL | 4XL |
|-------|-------|-------|-------|-------|-------|-------|-------|-------|
| Size | 2 | 4/6 | 8/10 | 12/14 | 16/18 | 20/22 | 24/26 | 28/30 |
| Chest | 32-34 | 35-36 | 37-38 | 39-41 | 42-44 | 45-47 | 48-51 | 52-55 |

COLOR INFORMATION





PMS 7687C





Deep Teal Blue PMS 7468C















Port Authority[®] Pique Knit Polo K420

A favorite year after year, these polos are known for their exceptional range of colors, styles and sizes. The soft pique knit is shrink-resistant and easy to care for, so your group will always look its best.

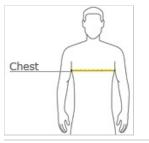
- 7-ounce, 100% ring spun combed cotton
- heavyweight pique (preshrunk)
- Garment washed for softness
- Double-needle stitching throughout
- Flat knit collar and cuffs
- Horn-tone buttons
- Locker patch
- Side vents

CARE INSTRUCTIONS

Machine wash cold with like colors. Do not bleach. Tumble dry low. Warm iron if necessary. front



HOW TO MEASURE



CHEST With arms down at sides, measure around the upper body, under arms and over the fullest part of the chest.

Small (S) to Extra Large (XL) = \$20.00 Size 2 Extra Large (2XL) = \$22.00 Size 3 Extra Large (3XL) = \$26.00 Size 4 Extra Large (4XL) = \$28.00 Size 4 Extra Large (5XL) = \$32.00 Size 6 Extra Large (6XL) = \$35.00

SIZE CHART

| | XS | S | М | L | XL | 2XL | 3XL | 4XL | 5XL | 6 XL |
|-------|-------|-------|-------|-------|-------|-------|-------|-------|-------|-------|
| Chest | 32-34 | 35-37 | 38-40 | 41-43 | 44-46 | 47-49 | 50-53 | 54-57 | 58-60 | 61-63 |

COLOR INFORMATION



Port Authority[®] Ladies Pique Knit Polo L420

A favorite year after year, these polos are known for their exceptional range of colors, styles and sizes. The soft pique knit is shrink-resistant and easy to care for, so your group will always look its best.

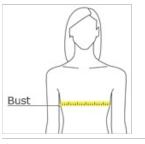
- 7-ounce, 100% ring spun combed cotton
- heavyweight pique (preshrunk)
- Garment washed for softness
- Double-needle stitching throughout
- Traditional, relaxed look
- Flat knit collar and cuffs
- Reverse placket
- Horn-tone buttons
- Locker patch
- Side vents

CARE INSTRUCTIONS

Machine wash cold with like colors. Do not bleach. Tumble dry low. Warm iron if necessary. front



HOW TO MEASURE



BUST

With arms down at sides, measure around the upper body, under arms and around the fullest part of the bust.

Small (S) to Extra Large (XL) = \$20.00 Size 2 Extra Large (2XL) = \$22.00 Size 3 Extra Large (3XL) = \$26.00 Size 4 Extra Large (4XL) = \$28.00

White

PMS WHITE

Yellow

PMS 134 C

| | XS | S | М | L | XL | XXL | 3XL | 4XL |
|------|-------|-------|-------|-------|-------|-------|-------|-------|
| Size | 2 | 4/6 | 8/10 | 12/14 | 16/18 | 20/22 | 24/26 | 28/30 |
| Bust | 32-34 | 35-36 | 37-38 | 39-41 | 42-44 | 45-47 | 48-51 | 52-55 |

| COLOR INF | ORMATION | | | | | | | | | |
|--------------|---------------|------------|--------------|------------|------------|---------------|-----------------------|------------|------------|---|
| | | | | | | | | | | and the second se |
| Black | Blueberry | Burgundy | Classic Navy | Dark Green | Faded Blue | Khaki Heather | Light Blue | Light Pink | Lilac | Navy |
| PMS NTR BLAC | K CPMS 7682 C | PMS 504 C | PMS 433 C | PMS 5467 C | PMS 653 C | PMS 7503 C | PMS 644 C | PMS 489 C | PMS 5285 C | PMS 533 C |
| | | | | | | | | | | |
| Orange | Oxford | Pistachio | Purple | Red | Royal | Seafoam | Steel Grey | Stone | Sunset Red | Turquoise |
| PMS 172 C | PMS 414 C | PMS 7492 C | PMS 669 C | PMS 200 C | PMS 654 C | PMS 5497 C | PMS COOL GREY 11 C | PMS 7502 C | PMS 1807 C | PMS 319 C |
| | | | | | | | | | | |

Corner Stone

Ladies Select Snag-Proof Polo. CS413




Tough enough for most general work environments, this highperformance polo defies snags, resists wrinkles, fights odors and wicks moisture so you keep your professional edge all day long.

- 6.6-ounce snag-proof polyester
- Rental friendly
- Traditional, relaxed look
- Tag-free label
- Flat knit collar
- 3-button placket with dyed-to-match buttons
- Open hem sleeves
- Side vents

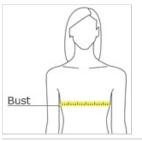
*Due to the nature of 100% polyester performance fabrics, special care must be taken throughout the screen printing process. CARE INSTRUCTIONS Machine Wash Cold With Like Colors. Only Non-Chlorine

Bleach When Needed. Tumble Dry Low. Do Not Use Fabric Softner. Remove Promptly. Cool Iron If Necessary.



back

HOW TO MEASURE



BUST

Measure under the arm and around the fullest part of the bust with arms dow n, keeping tape horizontal.

Small (S) to Extra Large (XL) = \$28.00

Size 2 Extra Large (2XL) = \$30.00 Size 3 Extra Large (3XL) = \$33.00 Size 4 Extra Large (4XL) = \$35.00

SIZE CHART

| | 3XL | 4XL | XXL | XS | S | М | L | XL |
|------|-------|-------|-------|-------|-------|-------|-------|-------|
| Size | 24/26 | 28/30 | 20/22 | 2 | 4/6 | 8/10 | 12/14 | 16/18 |
| Bust | 48-51 | 52-55 | 45-47 | 32-34 | 35-36 | 37-38 | 39-41 | 42-44 |

COLOR INFORMATION











Corner Stone

Select Snag-Proof Polo. CS412

Tough enough for most general work environments, this highperformance polo defies snags, resists w rinkles, fights odors and wicks moisture so you keep your professional edge all day long.

- 6.6-ounce snag-proof polyester
- Rental friendly
- Tag-free label
- Flat knit collar .
- 3-button placket with dyed-to-match buttons
- Open hem sleeves
- Side vents

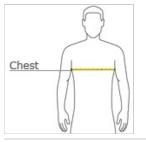
*Due to the nature of 100% polyester performance fabrics, special care must be taken throughout the screen printing process. CARE INSTRUCTIONS

Machine Wash Cold With Like Colors. Only Non-Chlorine Bleach When Needed. Tumble Dry Low. Do Not Use Fabric Softner. Remove Promptly. Cool Iron If Necessary.

front



HOW TO MEASURE



CHEST WIDTH

Measure under the arm and around the fullest part of the chest Size 2 Extra Large (2XL) = \$30.00 with arms dow n, keeping tape horizontal.

Small (S) to Extra Large (XL) = \$28.00

Size 3 Extra Large (3XL) = \$33.00 Size 4 Extra Large (4XL) = \$35.00Size 5 Extra Large (5XL) = \$40.00 Size 6 Extra Large (6XL) = \$42.00

SIZE CHART

| | XS | S | Μ | L | XL | 2XL | 3XL | 4XL | 5XL | 6XL |
|-------|-------|-------|-------|-------|-------|-------|-------|-------|-------|-------|
| Chest | 32-34 | 35-37 | 38-40 | 41-43 | 44-46 | 47-49 | 50-53 | 54-57 | 58-60 | 61-63 |

Red

COLOR INFORMATION

| Black | |
|----------|--|
| DIACK | |
| PMS 419C | |

| Charcoal | Dark Green |
|-----------|------------|
| PMS 7540C | PMS 5605C |









Regatta Blue PMS 7546C



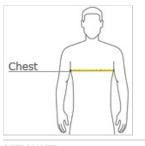
White

GILDAN°

DryBlend[®] 6-Ounce Jersey Knit Sport Shirt. 8800



HOW TO MEASURE



CHEST WIDTH

Measure under the arm and around the fullest part of the chest with arms dow n, keeping tape horizontal.

• 6-ounce, 50/50 cotton/poly

Tear-aw ay label

Double-needle hem

medium. Do not iron if decorated.

Do not dry clean.

CARE INSTRUCTIONS

DryBlend moisture-wicking properties

Contoured w elt knit collar and cuffs

3-button clean-finished placket with reinforced bottom box

Machine w ash w arm, inside out, with like colors. Only non-chlorine bleach. Tumble dry

Wood-tone (transitioning to dyed-to-match) buttons

SIZE CHART

| | S | М | L | XL | 2XL | 3XL | 4XL | 5XL |
|-------|-------|-------|-------|-------|-------|-------|-------|-------|
| Chest | 34-36 | 38-40 | 42-44 | 46-48 | 50-52 | 54-56 | 58-60 | 62-64 |

COLOR INFORMATION



PMS COOL GRAY PMS 426C 3C



White



*Not all sizes are available in every color.

PMS 659C PMS 5535C

Forest Green

Carolina Blue

Gold PMS 1235C



Maroon PMS 7644C PMS 533C





Purple PMS 2112C





PMS 199C

Roy al PMS 7686C











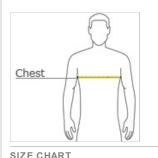
CHEST

SpotShield[™] 5.6-Ounce Jersey Knit Sport Shirt. 437M

- 5.6-ounce, 50/50 cotton/poly preshrunk jersey with
 SpotShield ™ stain resistance
- Oxford is 47/53 cotton/poly
- SpotShield[™] fabric repels water and most oil-based
- spills
- Welt knit collar that resists curling
- Tag-free label
- 2-button placket with reinforced bottom box
- Pearlized buttons
- Rib knit cuffs
- Double-needle hem
- Ash (formerly Birch)
- Deep Purple, Forest, Gold S-4XL

Due to the nature of 50/50 cotton/poly neon fabrics, special care must be taken throughout the printing process.

HOW TO MEASURE



With arms down at sides, measure around the upper body, under arms and over the fullest part of the chest. Small (S) to Extra Large (XL) = \$13.50 Size 2 Extra Large (2XL) = \$17.00 Size 3 Extra Large (3XL) = \$19.00 Size 4 Extra Large (4XL) = \$20.00

Safety Orange

| SIZE CHART | | | | | | | |
|------------|-------|-------|-------|-------|-------|-------|-------|
| | S | М | L | XL | 2XL | 3XL | 4XL |
| Chest | 34-36 | 38-40 | 42-44 | 46-48 | 50-52 | 54-56 | 58-60 |

COLOR INFORMATION Deep Purple Safety Green Ash Black Forest Gold Maroon Oxford Roval Navv PMS HEATHERED PMS 268 C PMS 560 C PMS 1235 C PMS 229 C PMS 296 C PMS 7539 C PMS 287 C



*Not all sizes are available in every color.



| Prod | luct | Speci | ficat | ions |
|------|------|-------|-------|------|
| Proc | luct | Speci | ficat | ions |

| | S | М | L | XL | 2XL | - | - | - | - | - |
|------------------|-------|------|----|----|-----|---|---|---|---|---|
| BODY WIDTH | 18.25 | 19.5 | 21 | 23 | 25 | - | - | - | - | - |
| FULL BODY LENGTH | 26 | 27 | 28 | 29 | 30 | - | - | - | - | - |

How to Measure

BODY WIDTH: Lay garment flat. 1" below the armhole flat measure the garment across the chest. FULL BODY LENGTH: Lay garment flat(face down). Measure from center back neckline seam straight down to back bottom hem.

PRODUCT DETAILS

JERZEES

436P primeplus

Jerzees Adult SpotShield[™] Pocket Jersey Polo

Fabric

Sizes

S - 5XL

grown cotton

5.4 oz., 50% cotton, 50% polyester

Oxford is 47% cotton; 53% polyester

Made with sustainably sourced USA

MSRP: Pricing upon request

Features

- SpotShield[™] stain-resistant treatment; welt-knit collar
- Back neck tape for a clean, comfortable finish
- Two-button placket with bottom box stitched reinforcement
- Pearlized buttons with durable cross-stitching
- Seamless body; double-needle stitched sleeves and bottom hem
- Jerzees styles are manufactured using sustainable protocols which are measured and reported annually by Fruit of the Loom, Inc.
- Jerzees styles are manufactured with the commitment to enriching lives for people and communities which is measured and reported annually by Fruit of the Loom, Inc.

Product Specifications

| | S | М | L | XL | 2XL | 3XL |
|------------------|----|----|----|----|-----|-----|
| BODY WIDTH | 19 | 21 | 23 | 25 | 27 | 29 |
| FULL BODY LENGTH | 29 | 30 | 31 | 32 | 33 | 34 |
| SLEEVE LENGTH | 0 | 0 | 0 | 0 | 0 | 0 |

12 Available Colors

| Ash | Black | Forest Green | J Navy | Light Blue | Maroon | Oxford | Royal | Safety Green | Safety Orange | True Red | White |
|-----|----------------|----------------------|--------------|------------|-------------|--------|-------|--------------|------------------|--------------------|--------------|
| | PMS black2c | РМ S 5535с | PMS 2767c | | PMS 229c | | | | | РМS 193с | PMS white |

Small (S) to Extra Large (XL) = \$17.00 Size 2 Extra Large (2XL) = \$ 20.00 Size 3 Extra Large (3XL) = \$24.00

ELIGIBLE DECO







PRODUCT DETAILS

JERZEES.

437ML primeplus

Jerzees Adult SpotShield™ Long-Sleeve Jersey Polo

MSRP (A): \$17.76

Features

- Welt-knit collar; SpotShield[™] stainresistant treatment
- Back neck tape for a clean, comfortable finish
- Tagless label; double-needle stitched bottom hem
- Two-button placket with bottom box stitch reinforcement
- Pearlized buttons with durable cross-stitching; seamless body; 1x1 rib cuffs
- Jerzees styles are manufactured using sustainable protocols which are measured and reported annually by Fruit of the Loom, Inc.
- Jerzees styles are manufactured with the commitment to enriching lives for people and communities which is measured and reported annually by Fruit of the Loom, Inc.

Product Specifications

| | S | М | L | XL | 2XL |
|------------------|----|----|----|----|-----|
| BODY WIDTH | 19 | 21 | 23 | 25 | 27 |
| FULL BODY LENGTH | 29 | 30 | 31 | 32 | 33 |
| SLEEVE LENGTH | 0 | 0 | 0 | 0 | 0 |

7 Available Colors

| Black | Forest Green | J Navy | Oxford | Royal | True Red | White |
|---------|--------------|--------|--------|-------|----------|-------|
| | | | | | | |
| PMS | PMS | PMS | | | PMS | PMS |
| black2c | 5535c | 2767c | | | 193c | white |

Fabric

- 5.4 oz., 50% cotton, 50% polyester
- Oxford is 47% cotton; 53% polyester
- Made with sustainably sourced USA grown cotton
- Sizes
- S 2XL







Small (S) to Extra Large (XL) = \$21.00 Size 2 Extra Large (2XL) = \$23.00



XL

2XL

3XL

4XL

5XL

s

М

L

Style: 2000



Gildan Adult Ultra Cotton™ T-S hirt

Description:

Our best-selling Gildan cotton tee in a kaleidoscope of colors. Coordinate: Youth 2000B, Ladies' 2000L, Toddler 2000P, Tall 2000T

Sizes: S-5XL

Key Features:

- preshrunk 100% cotton jersey (blended cotton/polyester in antique heather and safety colors)
- 6-oz.
- seamless double-needle 7/8" collar
- taped neck and shoulders
- double-needle sleeve and bottom hems
- quarter-turned to eliminate center crease
- Ladies' coord. 2000L

S-5XL: Antique Cherry Red (90/10), Antique Irish Green (90/10), Antique Royal (90/10), Ash (99/1), Azalea, Black, Blue Dusk, Camel, Cardinal, Carolina Blue, Cedar, Charcoal, Cherry Red, Chestnut, Citrus Yellow, Daisy, Dark Chocolate, Dark Heather (50/50), Forest Green, Galapogos Blue, Gold, Heather Cardinal (50/50), Heather Indigo (50/50), Heather Navy (50/50), Heather Sapphire (50/50), Heliconia, Honey, Ice Grey, Indigo Blue, Iris, Irish Green, Jade Dome, Kelly Green, Kiwi, Light Blue, Light Pink, Lime, Maroon, Metro Blue, Military Green, Natural, Navy, Old Gold, Olive, Orange, Orchid, Paprika, PFD White, Pistachio, Prairie Dust, Purple, Red, Royal, Rusty Bronze, Safety Green (50/50), Safety Orange (50/50), Safety Pink (50/50), Sand, Sapphire, Serene Green, Sky, Sport Grey (90/10), Stone Blue, Tan, Tangerine, Texas Orange, Vegas Gold, Violet, White, Yellow Haze

Care Instructions:

Machine wash warm, inside out, with like colors. Only non-chlorine bleach. Tumble dry medium. Do not iron. Do not dry clean.

Measurement Notes:

Sleeve length is measured full from the center of the back .

Small (S) to Extra Large (XL) = \$6.00 Size 2 Extra Large (2XL) = \$10.00 Size 3 Extra Large (3XL) = \$13.00 Size 4 or 5 Extra Large (4 or 5 XL) =\$13.00



Style: 2000L





Description:

Our best-selling Gildan ladies' cotton tee in a rainbow of colors. Coordinate: Adult 2000, Youth 2000B, Toddler 2000P, Tall 2000T

Sizes: XS-3XL

Key Features:

- 100% preshrunk cotton jersey
- 6-oz.
- classic feminine fit
- taped neck and shoulders
- seamless double-needle 5/8" neck rib
- double-needle sleeve and bottom hems
- quarter-turned to eliminate center crease

XS-3XL: Azalea, Black, Cardinal Red, Charcoal, Daisy, Dark Chocolate, Dark Heather (50/50), Forest Green, Heliconia, Iris, Irish Green, Light Blue, Light Pink, Maroon, Navy, Orange, Orchid, Pistachio, Purple, Red, Royal, Safety Green, Safety Pink (50/50), Sapphire, Sky, Sport Grey (90/10), Violet, White, Yellow Haze

Care Instructions:

Machine wash warm, inside out, with like colors. Only non-chlorine bleach. Tumble dry medium. Do not iron. Do not dry clean.

Measurement Notes:

Sleeve length is measured full from the center of the back .

Product Specifications

s

М

L

XS

| Size | Chest | Length | Sleeve Length | | |
|------|-------|--------|------------------|--|--|
| XS | 32 | 23 1/2 | 12 3/4 | | |
| S | 36 | 25 | 13 1/2 | | |
| М | 40 | 26 | 15 | | |
| L | 44 | 27 | 15 1/2 | | |
| XL | 48 | 28 | 16 | | |
| 2XL | 52 | 29 | 17 | | |
| 3XL | 56 | 30 | 18 1/4 | | |

2XL

XL

3XL

Small (XS) to Extra Large (XL) = \$ 8.00 Size 2 Extra Large (2XL) = \$ 11.00 Size 3 Extra Large (3XL) = \$ 13.00







Gildan Adult Ultra Cotton™ Long-S leeve T-Shirt

Description:

The best-selling Gildan long-sleeve tee, in Gildan's true blue quality jersey. Coordinate: Ladies 2400L, Youth 2400B

Sizes: S-5XL

Key Features:

- preshrunk 100% cotton jersey
- е 6-оz.
- double-needle 7/8" collar
- taped neck and shoulders
- rib-knit cuffs
- double-needle bottom hem
- quarter-turned to eliminate center crease

S-3XL: PFD White

S-5XL: Ash (99/1), Black, Cardinal, Carolina Blue, Charcoal, Dark Chocolate, Dark Heather (50/50), Forest Green, Gold, Indigo Blue, Irish Green, Kiwi, Light Blue, Light Pink, Maroon, Military Green, Natural, Navy, Orange, Purple, Red, Royal, Safety Green (50/50), Safety Orange (50/50), Sand, Sapphire, Sport Grey (90/10), Texas Orange, White, Yellow Haze

Care Instructions:

Machine wash warm, inside out, with like colors. Only non-chlorine bleach. Tumble dry medium. Do not iron. Do not dry clean.

Measurement Notes:

Sleeve length is measured full from the center of the back .

Small to Extra Large = \$13.25
2 Extra Large (2XL) = \$ 14.25
add \$0.75 per size beyond 2XL

Small (S) to Extra Large (XL) = \$11.00 Size 2 Extra Large (2XL) = \$14.25 Size 3 Extra Large (3XL) = \$17.75 Size 4 Extra Large (4XL) = \$17.75 Size 5 Extra Large (5XL) = \$17.75

Product Specifications

М

s

| Size | Chest | Length | Sleeve Length |
|------|-------|--------|------------------|
| S | 36 | 28 | 34 1/4 |
| М | 40 | 29 | 35 3/4 |
| L | 44 | 30 | 37 1/4 |
| XL | 48 | 31 | 38 3/4 |
| 2XL | 52 | 32 | 40 1/4 |
| 3XL | 56 | 33 | 40 1/4 |
| 4XL | 60 | 34 | 40 3/4 |
| 5XL | 64 | 35 | 41 1/4 |

2XL

XL

3XL

4XL

5XL



Style: 2410



Gildan Adult Ultra Cotton™ Long-S leeve T-Shirt with Pocket Note - this style is with a pocket

Description:

When it's time for longer sleeves, reach for Gildan's cotton jersey to outfit your team in quality and value.

Sizes: S-5XL

Key Features:

- preshrunk 100% cotton jersey
- 6-oz.
- double-needle 7/8" collar
- taped neck and shoulders
- rib-knit cuffs
- double-needle bottom hem and 5-point left-chest pocket
- quarter-turned to eliminate center crease

S-5XL: Black, Navy, Red, Safety Green (50/50), Safety Orange (50/50), Sport Grey (90/10), White

Care Instructions:

Machine wash warm, inside out, with like colors. Only non-chlorine bleach. Tumble dry medium. Do not iron. Do not dry clean.

Measurement Notes:

Sleeve length is measured full from the center of the back .

Product Specifications

| Size | Chest | Length | Sleeve Length | | |
|------|-------|--------|------------------|--|--|
| S | 36 | 28 | 33 1/2 | | |
| М | 40 | 29 | 35 | | |
| L | 44 | 30 | 36 1/2 | | |
| XL | 48 | 31 | 38 | | |
| 2XL | 52 | 32 | 39 1/2 | | |
| 3XL | 56 | 33 | 39 1/2 | | |
| 4XL | 60 | 34 | 40 | | |
| 5XL | 64 | 35 | 40 1/2 | | |

Small to Extra Large (S-XL)=\$17.00 Size 2 Extra Large (2XL) = \$19.00 Size 3 Extra Large (3XL) = \$22.00 Size 4 Extra Large (4XL) = \$22.00 Size 5 Extra Large (5XL) = \$24.00

Sport-Tek

Sport-Tek[®] PosiCharge[®] Competitor™ Tee. ST350

Lightweight, roomy and highly breathable, these moisture-wicking, value-priced tees feature PosiCharge technology to lock in color and prevent logos from fading.

- 3.8-ounce, 100% polyester interlock with PosiCharge technology
- Removable tag for comfort and relabeling
- Set-in sleeves

CARE INSTRUCTIONS

Machine wash cold with like colors, non-chlorine bleach only if needed, do not use fabric softener, tumble dry low, remove promptly, cool iron if necessary, do not dry clean.

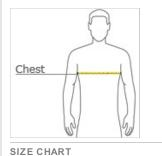




HOW TO MEASURE

PMS 4525 C

PMS WHITE



CHEST

With arms down at sides, measure around the upper body, under arms and over the fullest part of the chest.

Small (S) to Extra Large (XL) = \$8.00 Size 2 Extra Large (2XL) = \$10.00 Size 3 Extra Large (3XL) = \$14.00 Size 4 Extra Large (4XL) = \$16.00

XS М XL 2 XL 3XL 4 XL S L 47-49 Chest 32-34 35-37 38-40 41-43 44-46 50-53 54-57

COLOR INFORMATION Kelly Green Atomic Blue Cardinal Lime Shock Black Carolina Blue Deep Orange Forest Green Gold Iron Grey Maroon PMS 2203 C PMS NTR BLACK PMS 7421 C PMS 7454 C PMS 172 C PMS 5605 C PMS 1235 C PMS 7540 C PMS 341 C PMS 375 C PMS 504 C Neon Orange Neon Pink Neon Yellow Purple Sand Silver Texas Orange Tropic Blue True Navy True Red True Royal PMS NO MATCH PMS 806 C PMS NO MATCH PMS 7680 C PMS 453 C PMS 429 C PMS 7592 C PMS 7474 C PMS 533 C PMS 200 C PMS 7686 C Vegas Gold White

Sport-Tek



Sport-Tek[®] Ladies PosiCharge[®] Competitor™ Tee. LST350

Lightweight, roomy and highly breathable, these moisture-wicking, value-priced tees feature PosiCharge technology to lock in color and prevent logos from fading.

- 3.8-ounce, 100% polyester interlock with PosiCharge technology
- Gently contoured silhouette
- Removable tag for comfort and relabeling
- Set-in sleeves

CARE INSTRUCTIONS

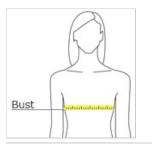
Machine wash cold with like colors, non-chlorine bleach only if needed, do not use fabric softener, tumble dry low, remove promptle, cool iron if necessary, do not dry clean.





back

HOW TO MEASURE



With arms down at sides, measure around the upper body, under arms and around the fullest part of the bust.

Small (S) to Extra Large (XL) = \$8.00 Size 2 Extra Large (2XL) = \$10.00 Size 3 Extra Large (3XL) = \$13.00 Size 4 Extra Large (4XL) = \$16.00

SIZE CHART

COLOR INFORMATION

| | XS | S | М | L | XL | XXL | 3XL | 4 XL |
|------|-------|-------|-------|-------|-------|-------|-------|-------|
| Size | 2 | 4/6 | 8/10 | 12/14 | 16/18 | 20/22 | 24/26 | 28/30 |
| Bust | 32-34 | 35-36 | 37-38 | 39-41 | 42-44 | 45-47 | 48-51 | 52-55 |

Atomic Blue Cardinal Carolina Blue Deep Orange Black PMS 2203 C PMS NTR BLACK PMS 7421 C PMS 7454 C PMS 173 C С

Neon Orange

BUST













Kelly Green PMS 341 C



Tropic Blue





Maroon

Lime Shock

White PMS WHITE

Neon Pink PMS NO MATCH PMS 806 C



Pink Raspberry Purple PMS NO MATCH PMS 7425 C

Silver PMS 7680 C





Iron Grey

Texas Orange PMS 7474 C



Sport-Tek[®] Ladies Heather Contender[™] Scoop Neck Tee. LST360

Ultra breathability meets an excellent snag-resistant, heathered appearance at an equally great value.

- 3.8-ounce, 100% polyester jersey
- Removable tag for comfort and relabeling
- Set-in sleeves

*Due to the nature of 100% polyester performance fabrics, special care must be taken throughout the screen printing process.

CARE INSTRUCTIONS

Machine wash cold with like colors. Do not bleach. Do not use fabric softener. Tumble dry low. Remove promptly. Cool iron if needed. Do not dry clean.

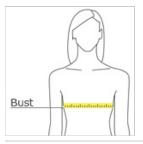
Tips For Effectively Screen Printing Polyester Fabrics





back

HOW TO MEASURE



BUST

Measure under the arm and around the fullest part of the bust with arms down, keeping tape horizontal.

Small (S) to Extra Large (XL) = \$11.00 Size 2 Extra Large (2XL) = \$13.00 Size 3 Extra Large (3XL) = \$17.00 Size 4 Extra Large (4XL) = \$19.00

SIZE CHART

| _ | | XS | S | Μ | L | XL | XXL | 3XL | 4XL |
|---|------|------|-------|-------|-------|-------|-------|-------|-------|
| | Size | 2 | 4/6 | 8/10 | 12/14 | 16/18 | 20/22 | 24/26 | 28/30 |
| ſ | Bust | 3-34 | 35-36 | 37-38 | 39-41 | 42-44 | 45-47 | 48-51 | 52-55 |

COLOR INFORMATION



Deep Orange Heather PMS 1665C PMS 3435C













Blue Wake HeatherCobalt Heather PMS 7690C PMS 2758C





Pink Raspberry PMS COOL GRAY Heather PMS 205C

Purple Heather PMS 7678C

Scarlet Heather PMS 200C



PMS 361C



Vintage Heather PMS COOL GRAY 9C

PRODUCT DETAILS

GILDAN

G500VL prime Gildan Ladies' Heavy Cotton™ V-Neck T-Shirt

MSRP: Pricing upon request

Features

- ½" mitered V-neck collar; missy contoured silhouette with sideseam
- Taped neck and shoulders
- Satin label
- Cap sleeve
- Double-needle sleeve and bottom hem
- Gildan's manufacturing process utilizes 45% renewable energy
- Gildan's Community Investment Program supports education, the environment, humanitarian aid and active living in the communities we do business in

Product Specifications

- 5.3 oz., 100% USA cotton
- 90% cotton, 10% polyester: Sport
- Grey 50% cotton, 50% polyester: Graphite Heather, Heather Navy, Heather
- Radiant OrchidMade with sustainable and fairly grown USA cotton


Sizes

S - 3XL



| | S | М | L | XL | 2XL | 3XL |
|---------------|-------|-------|-------|-------|-------|-------|
| BODY LENGTH | 25.5 | 26 | 27 | 28 | 28.5 | 29 |
| BODY WIDTH | 17.25 | 19.25 | 21.25 | 23.25 | 25.25 | 27.25 |
| SLEEVE LENGTH | 13.25 | 14 | 14.75 | 15.75 | 16.75 | 17.5 |

18 Available Colors



Small (S) to Extra Large (XL) = \$8.25Size 2 Extra Large (2XL) = \$12.00Size 3 Extra Large (3XL) = \$14.50





Sport-Tek



Sport-Tek[®] Long Sleeve PosiCharge[®] Competitor™ Tee. ST350LS

Lightweight, roomy and highly breathable, these moisture-wicking, value-priced tees feature PosiCharge technology to lock in color and prevent logos from fading.

- 3.8-ounce, 100% polyester with PosiCharge technology
- Removable tag for comfort and relabeling
- Set-in sleeves

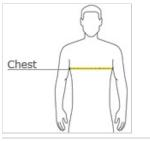
CARE INSTRUCTIONS

Machine wash cold with like colors, non-chlorine bleach only if needed, do not use fabric softener, tumble dry low, remove promptly, cool iron if necessary, do not dry clean.





HOW TO MEASURE



CHEST

With arms down at sides, measure around the upper body, under arms and over the fullest part of the chest.

Small (S) to Extra Large (XL) = \$10.00 Size 2 Extra Large (2XL) = \$12.00 Size 3 Extra Large (3XL) = \$ 16.00 Size 4 Extra Large (4XL) = \$ 18.00

SIZE CHART

| | XS | S | М | L | XL | 2XL | 3XL | 4 XL |
|-------|-------|-------|-------|-------|-------|-------|-------|-------|
| Chest | 32-34 | 35-37 | 38-40 | 41-43 | 44-46 | 47-49 | 50-53 | 54-57 |

| COLOR INF | ORMATION | | | | | | | | | |
|----------------------------|-----------------------------|----------------------------|--------------------|-------------------------|-------------------------|---------------------|------------------------|----------------------|----------------------|------------------------|
| | | | | | | | | | | |
| Black PMS NTR BLAC C | Deep Orange CK PMS 173 C | Forest Green PMS 5605 C | Gold PMS 1235 C | Iron Grey PMS 7540 C | Lime Shock PMS 375 C | Maroon PMS 504 C | Neon Pink PMS 806 C | Purple PMS 7680 C | Silver PMS 7537 C | True Navy PMS 276 C |
| Frue Red PMS 200 C | True Royal PMS 7686 C | White PMS WHITE | | | | | | | | |

GILDAN

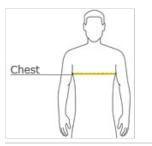


Heavy Blend[™] Crewneck Sweatshirt 18000

- 8-ounce, 50/50 cotton/poly no pill Air Jet Yarn
- Double-needle stitching
- 1x1 rib knit collar, cuffs and waistband with
- spandex
- Set-in sleeves

Small to Extra Large = \$16.00 2 Extra Large (2XL) = \$ 19.00 3 to 5 Extra Large (3XL to 5XL) = \$22.00

HOW TO MEASURE



CHEST

With arms down at sides, measure around the upper body, under arms and over the fullest part of the chest.

SIZE CHART

| | S | М | L | XL | 2XL | 3XL | 4XL | 5XL |
|-------|-------|-------|--------|-------|-------|-------|-------|-------|
| Chest | 38-40 | 42-44 | 46 -48 | 50-52 | 54-56 | 58-60 | 60-62 | 64-66 |

COLOR INFORMATION

Ash

Black

Light Pink

PMS 7422 C









Dark Chocolate PMS 412 C



PMS HEATHERED PMS 447 C





Heliconia PMS 205 C

Roval

PMS 7686 C





PMS 5312 C

PMS 426 C

Maroon

PMS 7428 C

Military Green

PMS 5743 U



Navv

PMS 533 C

Orange PMS 172 C



Red PMS 186 C

Sand



Sport Grey PMS COOL GRAY 6 С

PMS 543 C

Light Blue

Sport-Tek[®] V-Neck Raglan Wind Shirt. JST72

Cool, windy days are no match for this soft wind shirt. Designed for adults and youth, our windwear boasts simple lines, a quiet hand and true team-oriented style.

- 100% polyester
- 100% polyester jersey lining with mesh insets at gussets

for added breathability

- Rib knit v-neck collar
- Raglan sleeves
- Articulated elbows for greater mobility
- · Half elastic, half self-fabric cuffs for comfort
- Left side seam zipper for easy on/off
- Side pockets
- Drawcord hem with toggle

*Please note: This product is transitioning from woven labels to tag-free labels. Your order may contain a combination of both labels

CARE INSTRUCTIONS

Machine wash cold. Gentle cycle with like colors. Use mild detergent, remove immediately. Do not allow to lay on itself when wet. Do not bleach. Tumble dry low. Cool iron, if needed.

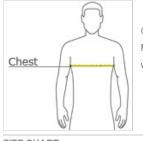
Tips For Effectively Screen Printing Polyester Fabrics





back

HOW TO MEASURE



CHEST WIDTH Measure under the arm and around the fullest part of the chest with arms down, keeping tape horizontal.

Small (S) to Extra Large (XL) = \$26.00 Size 2 Extra Large (2XL) = \$28.00 Size 3 Extra Large (3XL) = \$30.00 Size 4 Extra Large (4XL) = \$33.00 Size 5 Extra Large (5XL) = \$37.00 Size 6 Extra Large (6XL)= \$40.00


SIZE CHART

| | XS | S | Μ | L | XL | 2XL | 3XL | 4XL | 5XL | 6XL |
|-------|-------|-------|-------|-------|-------|-------|-------|-------|-------|-------|
| Chest | 32-34 | 35-37 | 38-40 | 41-43 | 44-46 | 47-49 | 50-53 | 54-57 | 58-60 | 61-63 |

COLOR INFORMATION









PMS 7686C

| _ | | s |
|---|--|---|
| | | |
| | | |
| | | |



Sport-Tek[®] Tipped V-Neck Raglan Wind Shirt. JST62

Cool, windy days are no match for this soft, water-repellent wind shirt. With tipping on the collar and at the gussets, it boasts simple lines, a quiet hand and true team-oriented style.

- 100% polyester
- 100% polyester jersey lining with mesh insets at gussets

for added breathability

- Rib knit v-neck collar
- Raglan sleeves
- Articulated elbows for greater mobility
- · Half elastic, half self-fabric cuffs for comfort
- Tipping on the collar
- Colorblocked side panels
- Left side seam zipper for easy on/off
- Side pockets
- Drawcord hem with toggles

*Please note: This product is transitioning from woven labels to tag-free labels. Your order may contain a combination of both labels

CARE INSTRUCTIONS

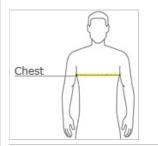
Machine wash cold. Gentle cycle with like colors. Use mild detergent, remove immediately. Do not allow to lay on itself when wet. Do not bleach. Tumble dry low. Cool iron, if needed.

Tips For Effectively Screen Printing Polyester Fabrics

front



HOW TO MEASURE



CHEST WIDTH

Measure under the arm and around the fullest part of the chest with arms down, keeping tape horizontal.

Small (S) to Extra Large (XL) = \$ 28.00 Size 2 Extra Large (2XL) = \$30.00 Size 3 Extra Large (3XL) = \$ 32.00 Size 4 Extra Large (4XL) = \$35.00 Size 5 Extra Large (5XL) = \$40.00Size 6 Extra Large (6XL) = \$40.00

SIZE CHART

| | XS | S | М | L | XL | 2XL | 3XL | 4XL | 5XL | 6XL |
|-------|-------|-------|-------|-------|-------|-------|-------|-------|-------|-------|
| Chest | 32-34 | 35-37 | 38-40 | 41-43 | 44-46 | 47-49 | 50-53 | 54-57 | 58-60 | 61-63 |

COLOR INFORMATION





Grev









PMS 1235C PMS 173C

PMS NTR BLACK





Forest Green/ White

Maroon/ White Graphite/ White

True Navy/ Gold PMS 533C

True Navy/ White True Red/ White

True Royal/ White

Orange



Sport-Tek[®] 1/4-Zip Sweatshirt. ST253

These durable, colorfast quarter-zips feature a better fit with minimal shrinkage, as well as 2x2 rib knit cuffs and waistband.

- 9-ounce, 65/35 ring spun combed cotton/poly fleece
- Twill-taped neck
- 2x2 rib knit cuffs and hem with spandex

*Please note: This product is transitioning from woven labels to tag-free labels. Your order may contain a combination of both labels

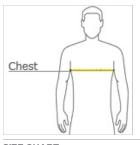
CARE INSTRUCTIONS

Machine wash cold with like colors. Do not bleach. Tumble dry low. Warm iron if necessary.





HOW TO MEASURE



CHEST WIDTH

Measure under the arm and around the fullest part of the chest with arms down, keeping tape horizontal.

Small (S) to Extra Large (XL) = \$34.00 Size 2 Extra Large (2XL) = \$36.00 Size 3 Extra Large (3XL) = \$38.00 Size 4 Extra Large (4XL) = \$42.00

SIZE CHART

| | XS | S | М | L | XL | 2XL | 3XL | 4XL |
|-------|-------|-------|-------|-------|-------|-------|-------|-------|
| Chest | 32-34 | 35-37 | 38-40 | 41-43 | 44-46 | 47-49 | 50-52 | 53-55 |

COLOR INFORMATION



Black













Vintage Heather White PMS COOL GRAY 9C

PMS 7540C С





Sport-Tek[®] Super Heavyweight 1/4-Zip Pullover Sweatshirt. ST283

On or off the field, it's the most warmth you can get out of a sweatshirt. Weighing in at a hefty 12 ounces, our super heavyweight fleece is constructed for durability and comfort.

- 12-ounce, cross-grain 80/20 ring spun combed cotton/poly
- 100% ring spun combed cotton face
- Twill-taped neck
- Cadet collar
- Antique nickel-finished zipper
- 2x2 rib knit cuffs, hem and side gussets with spandex

*Please note: This product is transitioning from woven labels to tag-free labels. Your order may contain a combination of both labels

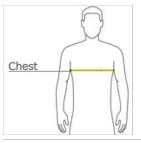
CARE INSTRUCTIONS

Machine wash cold with like colors, do not bleach. Tumble dry low, do not use softener. Warm iron if necessary.





HOW TO MEASURE



CHEST WIDTH


Measure under the arm and around the fullest part of the chest with arms down, keeping tape horizontal.

Small (S) to Extra Large (XL) = \$48.00 Size 2 Extra Large (2XL) = \$50.00 Size 3 Extra Large (3XL) = \$\$54.00 Size 4 Extra Large (4XL) = \$56.00

SIZE CHART

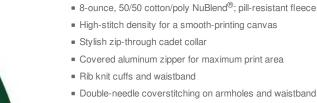
| | XS | S | М | L | XL | 2XL | 3XL | 4XL |
|-------|-------|-------|-------|-------|-------|-------|-------|-------|
| Chest | 32-34 | 35-37 | 38-40 | 41-43 | 44-46 | 47-49 | 50-53 | 54-57 |

COLOR INFORMATION





NuBlend[®] 1/4-Zip Cadet Collar Sweatshirt. 995M



CARE INSTRUCTIONS

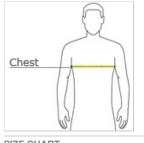
do not dry clean. Machine wash cold water with like colors. Use soap or detergent only. Non-chlorine bleach when needed. Do not wring. Tumble dry low. Warm iron.





back

HOW TO MEASURE



CHEST WIDTH

Measure under the arm and around the fullest part of the chest with arms down, keeping tape horizontal.

Small (S) to Extra Large (XL) = \$22.00 Size 2 Extra Large (2XL) = \$26.00 Size 3 Extra Large (3XL) = \$28.0032.00

SIZE CHART

| | S | M | L | XL | 2XL | 3XL |
|-------|-------|-------|-------|-------|-------|-------|
| Chest | 34-36 | 38-40 | 42-44 | 46-48 | 50-52 | 54-56 |

COLOR INFORMATION







Navy

White

*Not all sizes are available in every color.



1/4-Zip Sweatshirt with Cadet Collar. 4528M



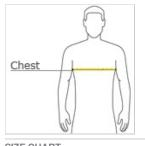
- 9.5-ounce, 50/50 cotton/poly NuBlend® pill-resistant fleece
- High-stitch density for a smooth-printing canvas
- Brass-toned zipper
- Double-needle coverseamed neck, armholes and waistband
- 1x1 rib knit cuffs and waistband with spandex
- Ash (formerly Birch)







HOW TO MEASURE



CHEST WIDTH

Measure under the arm and around the fullest part of the chest with arms down, keeping tape horizontal.

Small (S) to Extra Large (XL) = \$28.00 Size 2 Extra Large (2XL) = \$36.00 Size 3 Extra Large (3XL) = \$ 39.00

SIZE CHART

| | S | М | L | XL | 2XL | 3XL |
|-------|-------|-------|-------|-------|-------|-------|
| Chest | 34-36 | 38-40 | 42-44 | 46-48 | 50-52 | 54-56 |

COLOR INFORMATION



*Not all sizes are available in every color.



Port Authority[®] Value Fleece Vest. F219

Ready for layering, this super soft, low -pill, midw eight fleece vest offers great w armth at a great price.

- 8.3-ounce, 100% polyester
- Tw ill-taped neck
- Reverse coil zipper
- Chin guard
- Bungee cord zipper pulls
- Tricot-lined armholes
- Front zippered pockets
- Open hem with draw cord and toggles for adjustability

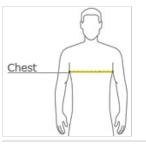
CARE INSTRUCTIONS

Machine w ash cold. Gentle cycle w ith like colors. Nonchlorine bleach w hen needed. Tumble dry low. Remove promptly. Do not iron.





HOW TO MEASURE



CHEST WIDTH

Measure under the arm and around the fullest part of the chest with arms dow n, keeping tape horizontal.

Small (S) to Extra Large (XL) = \$26.00 Size 2 Extra Large (2XL) = \$29.00 Size 3 Extra Large (3XL) = \$31.00 Size 4 Extra Large (4XL) = \$33.00 Size 5 Extra Large (5XL) = \$37.00 Size 6 Extra Large (6XL) = \$42.00

SIZE CHART

| | XS | S | Μ | L | XL | 2XL | 3XL | 4XL | 5XL | 6XL |
|---------------------|-------|-------|-------|-------|-------|-------|-------|-------|-------|-------|
| Chest S (inches) | 32-34 | 35-37 | 38-40 | 41-43 | 44-46 | 47-49 | 50-53 | 54-57 | 58-60 | 61-63 |

COLOR INFORMATION



Iron Grey PMS 7540C











Port Authority[®] Ladies Value Fleece Vest. L219

Ready for layering, this super soft, low -pill, midw eight fleece vest offers great w armth at a great price.

- 8.3-ounce, 100% polyester
- Tw ill-taped neck
- Reverse coil zipper
- Chin guard
- Knotted zipper pulls
- Tricot-lined armholes
- Front zippered pockets

CARE INSTRUCTIONS

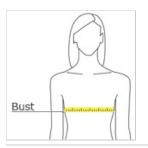
Machine w ash cold. Gentle cycle w ith like colors. Nonchlorine bleach w hen needed. Tumble dry low. Remove promptly. Do not iron.





back

HOW TO MEASURE



BUST Measure under the arm and around the fullest part of the bust with arms dow n, keeping tape horizontal.

Small (S) to Extra Large (XL) = \$26.00 Size 2 Extra Large (2XL) = \$29.00 Size 3 Extra Large (3XL) = \$31.00 Size 4 Extra Large (4XL) = \$33.00

SIZE CHART

| | XS | S | Μ | L | XL | XXL | 3XL | 4XL |
|------|-------|-------|-------|-------|-------|-------|-------|-------|
| Size | 2 | 4/6 | 8/10 | 12/14 | 16/18 | 20/22 | 24/26 | 28/30 |
| Bust | 32-34 | 35-36 | 37-38 | 39-41 | 42-44 | 45-47 | 48-51 | 52-55 |

COLOR INFORMATION



Iron Grey PMS 7540C







PMS NTR BLACK

PMS 7540

GILDAN

Heavy Blend[™] Hooded Sweatshirt 18500

- 8-ounce, 50/50 cotton/poly; no-pill Air Jet Yarn
- Double-needle stitching
- Double-lined hood with dyed-to-match drawcord

Small to Extra Large = \$23.00

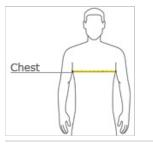
2 Extra Large (2XL) = \$ 28.00 3XL to 5 XL = \$32.00

- Rib knit cuffs and waistband with spandex
- Front pouch pocket
- Antique Cherry Red, Antique Sapphire 90/10 cotton/poly.





HOW TO MEASURE



CHEST

With arms down at sides, measure around the upper body, under arms and over the fullest part of the chest.

SIZE CHART

| | S | М | L | XL | 2XL | 3XL | 4XL | 5XL |
|-------|-------|-------|--------|-------|-------|-------|-------|---------|
| Chest | 38-40 | 42-44 | 46 -48 | 50-52 | 54-56 | 58-60 | 60-62 | 6 4-6 6 |

COLOR INFORMATION



*Not all sizes are available in every color.

Port Authority[®] Embroidered Camouflage Cap. C820 PORT AUTHORITY. Any outdoorsman will appreciate the embroidered wildlife and camo pattern on this cap. Fabric: 100% cotton crow n, 60/40 cotton/poly tw ill bill Orange Blaze is 100% polyester Structure: Structured Profile: Mid Closure: Hook and loop front CARE INSTRUCTIONS Hand wash only, do not bleach, air dry only \$ 14.00 back Embroidered with Elks USA emblem = \$20.00 HOW TO MEASURE

HATS

Measure the circumference around the head, above the eyebrow and at the widest part of the head. Divide number by 3.14 for hat size.

SIZE CHART

| | OSFA |
|-----------|----------------|
| Hat Size | 6 5/8- 8 |
| Head Size | 20 7/8- 25 1/8 |

COLOR INFORMATION



Mossy Oak Break-Up Country/ Chocolate/ Elk PMS PATTERNED



Mossy Oak New Break-up/ Tan/ Deer PMS PATTERNED



Realtree MAX-5/ Tan/ Bass PMS PATTERNED



Realtree MAX-5/ Khaki/ Duck PMS PATTERNED



One Size Fits All

Style: LP101

Adams Cotton Twill Classic Optimum Cap

PDR

\$13.00

Description:

For the best in great-looking, durable hats and caps, look no further than Adams Cotton Twill.

Sizes: one size

Key Features:

- 100% cotton twill
- garment-washed
- pigment-dyed
- Cool-Crown[™] mesh lining
- unconstructed
- Iow-profile
- 6-panel

One: Apple, Aqua, Baby Blue, Black, Burgundy, Cactus, Caribbean Blue, Chamois, Charcoal, Coral, Dusk, Espresso, Forest Green, Hot Pink, Khaki, Lemon, Lime, Melon, Midnight Blue, Mississippi Mud, Mulberry, Mustard, Nautical Red, Navy, Olive, Pale Pink, Periwinkle, Poppy, Purple, Raspberry, Royal, Sea Foam, Spruce, Stone, Tangerine, Teal, Terra Cotta, White, Wild Plum

Care Instructions:

Hand wash in cold water. Do not bleach. Do not iron. Do not tumble dry.

Measurement Notes:

Hat size: One. Imprint area: 4"w x 2"h.

PORT & COMPANY



Port & Company[®] Pigment-Dyed Cap. CP84

Keep it simple with the lived-in look of this garment washed, pigment-dyed* cap.

- Fabric: 100% cotton twill
- Structure: Unstructured
- Profile: Low
- Closure: Self-fabric slide closure with brass buckle and grommet

*Due to special finishing process, color may vary.

\$7.50



front



back

HOW TO MEASURE

HATS

Measure the circumference around the head, above the eyebrow and at the widest part of the head. Divide number by 3.14 for hat size.

SIZE CHART

| | OSFA |
|-----------|----------------|
| Hat Size | 6 5/8- 8 |
| Head Size | 20 7/8- 25 1/8 |

COLOR INFORMATION



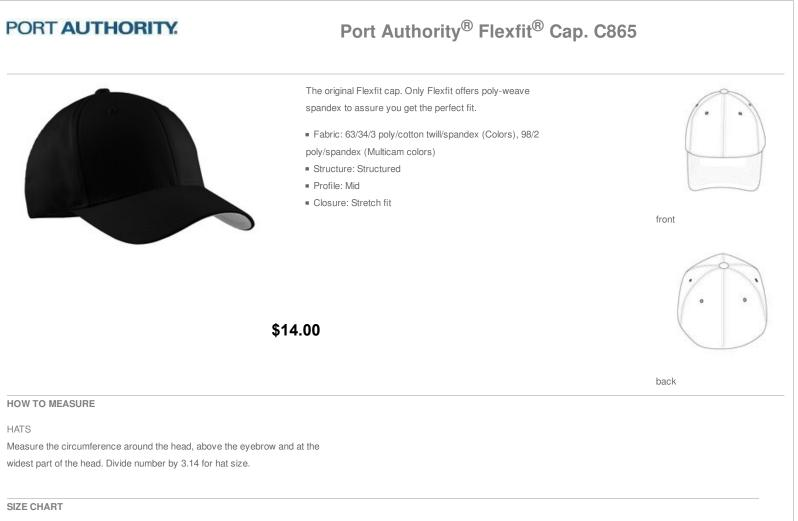
Charcoal PMS 7540C



Khaki PMS 7497C







| | S/M | L/XL |
|-----------|----------------|----------------|
| Hat Size | 6 3/4 - 7 1/4 | 7 1/8- 7 5/8 |
| Head Size | 21 1/4- 22 3/4 | 22 3/8- 23 7/8 |





The Legacy is our professional pick for corporate casual retreats and events. This traditional style is updated with features like an on/off hood design and contrast collar trim.

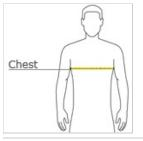
Legacy[™] Jacket J764

- 100% polyester shell
- 100% polyester mesh upper-body lining, 100% nylon lower-body, front and sleeve lining
- Stowaway hood in cadet collar
- Locker loop
- Interior chest pocket
- Front and back vents for breathability and easy embroidery
- Front zippered pockets
- Adjustable elastic cuffs with hook and loop closures
- Open hem with elastic insets

CARE INSTRUCTIONS

Machine wash cold, separately, gentle cycle. Mild detergent. Do not bleach. Tumble dry low. Cool iron if needed.





With arms down at sides, measure around the upper body, under arms and over the fullest part of the chest.

CHEST

SIZE CHART

| | - | | | | | | | | | |
|-------|-------|-------|-------|-------|-------|-------|-------|-------|-------|-------|
| | XS | S | м | L | XL | 2XL | 3XL | 4XL | 5XL | 6 XL |
| Chest | 32-34 | 35-37 | 38-40 | 41-43 | 44-46 | 47-49 | 50-53 | 54-57 | 58-60 | 61-63 |

COLOR INFORMATION



Dark Navy/Red PMS Ntr Black C PMS 532 C

> Small to Extra Large = \$54.00 2 Extra Large (2XL) = \$ 56.00 add \$2.50 per size beyond 2XL







Challenger™ Jacket J754



CHEST

A long-time favorite, the Challenger has a traditional design and a durable, water-repellent shell to keep you warm and dry. With plenty of color choices and styles, this jacket is consistently a top performer.

- Teklon[®] nylon shell
- Poly-filled body with heavyweight fleece lining for extra warmth
- Poly-filled sleeves with polyester lining
- Rib knit cuffs and waistband
- Slash zippered pockets, interior zippered pocket
- Port Pockets [™] for easy embroidery access
- *Due to the Tyvek® inner lining, a silk screen or heat transfer treatment is not recommended.

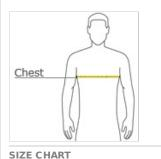
CARE INSTRUCTIONS

Machine wash cold, gentle cycle. Tumble dry low. Cool iron if needed. Do not bleach.





HOW TO MEASURE



With arms down at sides, measure around the upper body, under arms and over the fullest part of the chest.

| | XS | S | м | L | XL | 2XL | 3XL | 4XL | 5XL | 6 XL |
|-------|-------|-------|-------|-------|-------|-------|-------|-------|-------|-------|
| Chest | 32-34 | 35-37 | 38-40 | 41-43 | 44-46 | 47-49 | 50-53 | 54-57 | 58-60 | 61-63 |

COLOR INFORMATION



Small to Extra Large = \$58.00 2 Extra Large (2XL) = \$ 60.00 add \$2.50 per size beyond 2XL

Eddie Bauer



Eddie Bauer[®] Ladies Weather-Resist Soft Shell Jacket. EB539

Developed to optimize performance and comfort, this technical soft shell is made with highly w aterproof and breathable 10K/10K fabric so that it can take on active sports and perform equally as well as it does in tow n. Elongated front zippered pockets double as air vents for enhanced breathability w hen open. 10,000MM fabric w ater protection rating, 10,000G/M² fabric breathability rating, interior storm flap, chin guard, reverse coil locking zippers, binding at cuffs, open hem with locking draw cord. Princess seams, reflective Eddie Bauer logo on right hem. Made of 100% polyester knit shell w ith a durable w ater-repellent (DWR) finish and bonded to a laminated film insert. 100% polyester microfleece interior. **CARE INSTRUCTIONS**

Machine w ash cold. Do not bleach. Tumble dry low. Do not iron. Do not dry clean.

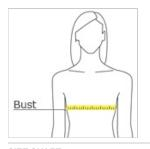
Small (S) to Extra Large (XL) = \$72.00 Size 2 Extra Large (2XL) = \$75.00 Size 3 and 4 Extra Large (3 and 4XL) = \$80.00





back

HOW TO MEASURE



BUST

Measure under the arm and around the fullest part of the bust with arms down, keeping tape horizontal.

SIZE CHART

| | XS | S | М | L | XL | 2XL | 3XL | 4XL |
|------|-------|-------|-------|-------|-------|-------|-------|-------|
| Size | 2 | 4/6 | 8/10 | 12/14 | 16/18 | 20/22 | 24/26 | 28/30 |
| Bust | 32-33 | 34-35 | 36-37 | 38-40 | 41-43 | 44-46 | 47-49 | 50-52 |

COLOR INFORMATION



PMS NTR BLACK









Port Authority [®] Full-Length Two-Pocket Bib Apron. A600

A600

front

This durable, full-length apron provides ample coverage and has two pockets to keep tools and essentials organized.

- 7-ounce, 65/35 poly/cotton twill
- Adjustable neck strap
- Two front patch pockets, pen pocket
- Color-coordinates with CP80, C914 and CP45 caps
- Measures: 22"w x 30"l

CARE INSTRUCTIONS

Machine Wash Cold, Only Non Chlorine Bleach when needed, Tumble Dry Low, Do Not Dry Clean

\$10.50





Port Authority [®] Medium-Length Two-Pocket Bib Apron. A601

Stay looking neat and clean in this durable apron that features two easy-access pockets.

- •
- 7-ounce, 65/35 poly/cotton twill
- Adjustable neck strap
- Two front patch pockets, pen pocket
- Color-coordinates with CP80, C914 and CP45 caps
- Measures: 22"w x 24"l

CARE INSTRUCTIONS

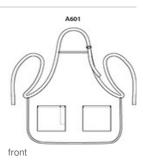
Machine Wash Cold, Only Non Chlorine Bleach when needed, Tumble Dry Low, Do Not Dry Clean.

\$10.50



| | OSFA |
|-------------------|-------|
| Length | 24 |
| Apron Waist Width | 22 |
| Pocket Height | 8 |
| Pocket Length | 6 3/4 |





Port Authority[®] Three-Pocket Waist Apron. A602

A002

front

This versatile, durable apron is the perfect choice for waitstaff or home use.

- 7-ounce, 65/35 poly/cotton twill
- Three front patch pockets, pen pocket
- Self-fabric ties

.

- Color-coordinates with CP80, C914 and CP45 caps
- Measures: 23"w x 11"l

CARE INSTRUCTIONS

Machine Wash Cold, Only Non Chlorine Bleach when needed,

Tumble Dry Low, Do Not Dry Clean.

\$8.75

SIZE CHART

| | OSFA |
|-------------------|-------|
| Length | 11 |
| Apron Waist Width | 23 |
| Pocket Height | 7 1/2 |
| Pocket Length | 7 5/8 |





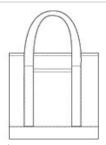
Port Authority[®] Cotton Canvas Two-Tone Tote BG429

- 12-ounce, 100% cotton canvas
- Contrast self-fabric handles and bottom

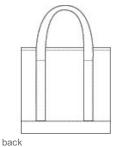
\$\$10.00

- Front slip pocket
- Dimensions: 13.5"h x 14"w x 5.5"d; Approx. 1,040 cubic
- inches

Note: Bags not intended for use by children 12 and under.



front



COLOR INFORMATION



PMS 9184C







Port Authority[®] Day Tote. BG406

This classic, go-anyw here tote is perfect for the beach, market and beyond.

- 600 denier polyester canvas
- Self-fabric handles

Dimensions: 14"h x 14"w x 5.5"d; Approx. 1,078 cubic inches

Note: Bags not intended for use by children 12 and under. Includes a California Prop 65 and social responsibility hangtag. CARE INSTRUCTIONS

Spot clean with damp cloth.









back

COLOR INFORMATION



PMS NTR Black C







Twilight Blue/ Navy PMS 7687C

Port Authority[®] Large Cotton Canvas Boat Tote. BG413



Perfect for the beach, shopping and events, these durable totes have open tops, contrast handles and contrast bottoms for classic good looks.

- 15.5-ounce, 100% cotton canvas body; 11-ounce, 100% cotton canvas handle trim and bottom
- Sturdy, reinforced webbing handles
- Exterior front pocket for easy decoration access
- Interior hanging pocket with hook and loop closure to secure valuables
- Dimensions: 16.5"h x 14"w x 7.5"d; Approx. 1,732 cubic inches

Bags not intended for use by children 12 and under.

\$35.00

COLOR INFORMATION









Natural/Black NTR BLACK C

Natural/Navy Natura 532 C 187 C

Royal 7687 C

